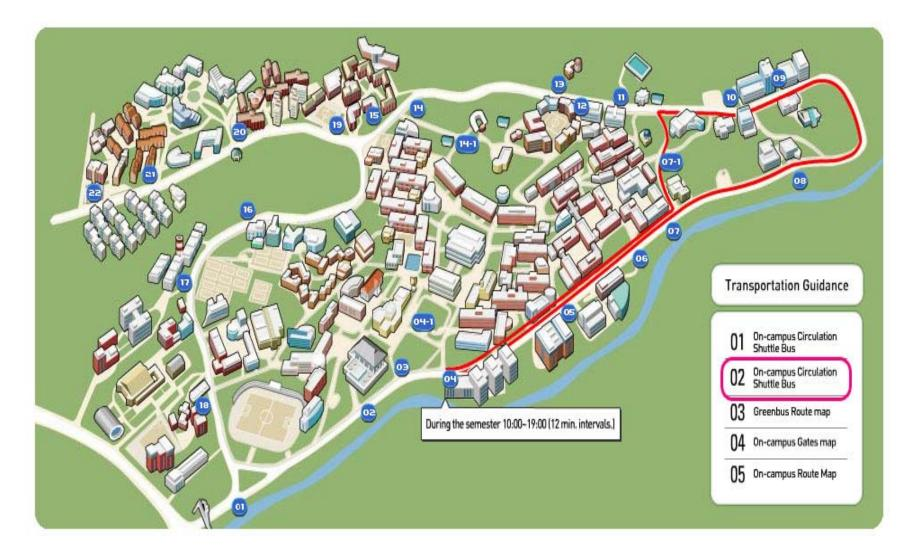
Guide to Riding "On –Campus Circulation" Shuttle Bus [Route2]

Map of Route 2




Time Schedule

• During the Academic Year Only From 10:00 to 19:00 Every 14 Minutes

4. Administration Building







5. 3rd Cafeteria







6. College of Engineering Entrance







7. Center for Advanced Materials Research Institute






9. Engineering Education Bldg. 2





10. Engineering Education Bldg. 1





11. Inst. For Molecular Biology & Design







7-1 Research Institute for Energy and Resources



